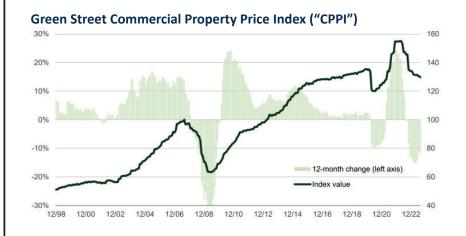






As of September 2023, Property Price Index Fell 16% Since It Last Peaked in March 2022

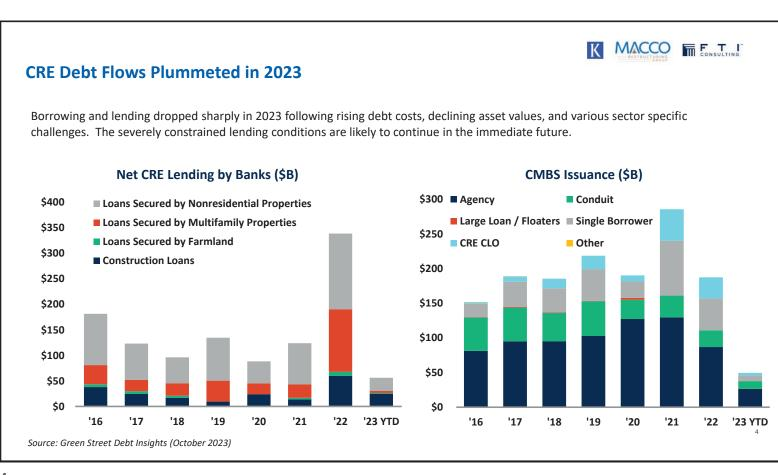


Change in CPPI Values by Property Type	Past 12 Months	Recent Peak (03'22)
Office	-27%	-31%
Apartment	-16%	-22%
Strip Retail	-8%	-15%
Mall	2%	-16%
Industrial	2%	-7%
Lodging	-4%	-5%
Green Street CPPI	-11%	-16%

Nationally, office properties have experienced the largest drop in values in the last 1.5 years, followed by apartments.

Source: Green Street Commercial Property Price Index. Tracks the pricing of institutional-quality commercial real estate, as of 9/30/2023.

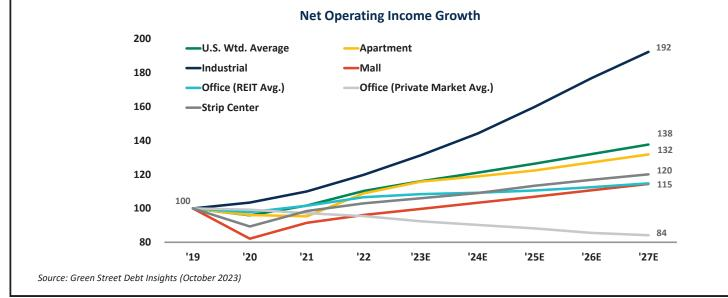
3



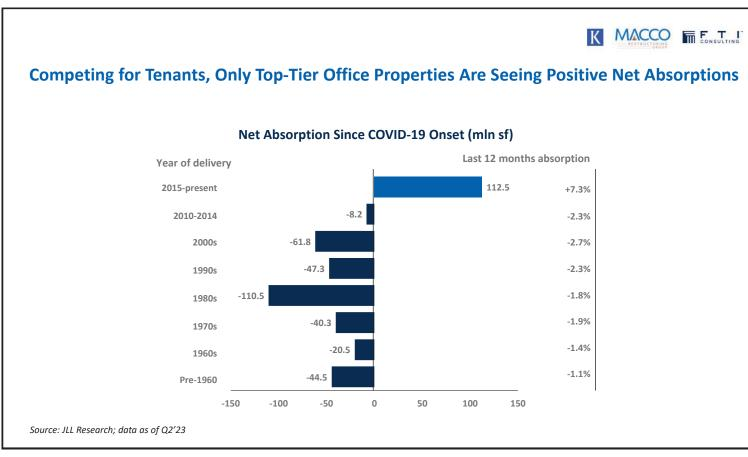


Office Private Market Sector NOI Declining

Office private market NOI has been declining and is expected to stay on this trajectory despite robust growth exhibited by other property types over the same period.



5



Find the full text of this and thousands of other resources from leading experts in dozens of legal practice areas in the <u>UT Law CLE eLibrary (utcle.org/elibrary)</u>

Title search: Leasing and Real Estate Issues - Are We Prepared for the Office Apocalypse?

First appeared as part of the conference materials for the 42^{nd} Annual Jay L. Westbrook Bankruptcy Conference session "Leasing and Real Estate Issues - Are We Prepared for the Office Apocalypse?"